



Editor's Model of the Month by Jerry Hallman

Division Meeting Schedule

June 22, 2014 - Holy Spirit Church, 608 Farragut St, Millvale, PA 15209; coordinated by Esther's Hobby Shop, 219 North Ave., Millvale, PA 15209 Esther's Hobby Shop open at 10:00 AM & after meeting Meeting at 2:30 PM

August 17, 2014 - Annual Picnic, Henley Park, Ferry Street, Leetsdale, PA 15056 Gathering starts at 12:30; food ready by 1:00 PM Meeting following the food.

Submission Deadline for the August Flyer:

July 11, 2014

Bring'n'Brag

Jan	Anything Goes
Feb	Covered Hopper Cars
Mar	Switchers & Critters
May	Farm Structures
Jun	Passenger Head End Equip
Aug	Cabooses
Sep	Lumber & Logging Ind.
Oct	Advertising & Signs
Nov	Works-in-Progress

Visit us on the World Wide Web at http://www.keystonedivision.org

From the Super's Desk



Running 'em Slow

The following link was posted recently on an Rmweb on-line discussion forum:

h t t p s : // m . y o u t u b e . c o m / watch?v=BlqD2SxjMOc&feature=em-upload_owner

The video shows a couple of simple switching moves, basically picking up two boxcars, and dropping off two. The basic moves are:

- 1. Locomotive enters scene from the right, pulling two boxcars, stops, uncouples from cars, and moves forward past a turnout.
- 2. Turnout is thrown, locomotive backs up on a parallel track beyond a second turnout.
- 3. After turnout is thrown, locomotive moves forward on industry track, couples to two boxcars parked alongside building, and backs up beyond turnout.

Keystone Division Officials

Superintendent

Michael Hohn (304) 296-6303 mehohn@frontier.com

Asst. Superintendent, Meetings & Programs

Keith DeVault (304) 599-5261 devaultkj@comcast.net

Achievement Program

Dennis Vaccaro (724) 929-2190 vaccaro dennis@yahoo.com

Loren McCullough (724) 379-8596 lorenmcc@verizon.net

Webmaster & Membership

Tom Gaus (412) 731-8846 webmaster@ keystonedivision.org

Education Chair

Jack Pscherer (412) 731-6795 JE1work@aol.com

<u>Clerk</u>

Dennis Lippert 724-601-1417 denlippert@comcast.net

Treasurer

Carl Volkwein (724) 941-6954

Company Store

Dick Flock (724) 850-8882 jlerr337@verizon.net

Bring'n'Brag

Paul Gallick p.gallick@gmail.com

Module Committee

Bob Meier SD45Bob@aol.com

Editor

Vagel Keller (412) 441-7881 vckeller@comcast.net Action continues as the two pickups are parked temporarily, the locomotive couples behind the cars to be spotted, pushes them onto the industry track, first spotting one car in front of a loading door and then spotting the second. Finally, we see the locomotive backing, picking up the cars pulled from the industry track and pulling them off scene

The video is almost eight minutes in length, but some was edited out; the full set of moves took about twenty minutes. That much time on a layout with two industries, a mere handful of spotting locations, and four turnouts.

Why so long for a simple job? First, the engineer ran the locomotive at a slow speed, probably no more than 5 to 10 scale mph. Second, coupling and uncoupling were not instantaneous; pauses allowed time for these operations to be performed like in the real world. In other words, an attempt was made to simulate the time required to do the work. Definitely not timesaver speed.

I have tried running this slowly on my own, fairly small layout, and found several advantages. For one, waiting for the locomotive to make a single move, to pause as the crew walks from the train to a turnout, or to couple-up, provides opportunity to look ahead and think about the next move. It gives me time to relax, think things out, enjoy what I am doing, rather than compete with the clock, transforming recreation into a stressful experience.

Slow running expands the layout. We no longer need track to be as long as can possibly fit into the space available, or to add that one siding too many just to keep the operator busy. It's no coincidence that proponents of prototype running speed also advocate spacing out structures and scenes more like the real world, rather than cramming in as many spurs as possible.

Operating at prototype speed offers a chance to observe the action, how well our locomotive runs, what a good job we did weathering our rolling stock, perhaps admire the scenery and structures. Maybe make plans for upgrading our layout.

(Strangely enough, I have also found myself slowing down on my drive to work, which someday was going to result in a ticket or accident.)

See "Super," p. 3


The Keystone Flyer is published ten times a year by Division Two of the National Model Railroad Association, Mid-Central Region.

Subscription to the Flyer is included with your NMRA membership if you reside within the geographical boundaries of Division Two. Additional, or non-member, yearly subscriptions are available for \$5.00. Make checks payable to: Division Two, NMRA-MCR and send with name, address, and phone number to Vagel Keller, Editor, P. O. Box 5130, Pittsburgh, PA 15206.

Pike ads are available to publicize your home or club model rail empires for a \$15.00 yearly fee. You may supply artwork or have it produced by the editor for a nominal fee. Pike ads are also posted on the Division's website: http://www.keystonedivision.org



Jim Elster presented a great clinic on new scenery materials that are available from Scenic Express. Here he demonstrates how new foliage material can make the "supertree" armatures look even more realistice than in the past. John Polyak photo.



Marge Meehan's plastic kit barn, above, took 2d Place in the B'n'B contest, while Frank Benders' entry, despite custom graphics of his own making and significant scratchbuilt components, only mustered enough votes for 3d Place. John Polyak photos.



THE KEYSTONE DIVISION

I suggest you try a changeup and run your layout more slowly and see if it makes a difference.

For those interested in the layout where the video was filmed, check out the following link: www.rmweb.co.uk/community/index.php?/topic/81192-westbrook/

... Mike Hohn

Bring'n'Brag

May's Bring 'n' Brag contest was held at Scenic Express in Delmont, PA. The theme for this month's contest was 'Farm Structures' and there were six entries.

Bill DeFoe won First Place for his HO-Scale scratchbuilt Arkansas Barn which received 14 of the 29 votes cast. His barn was built board by board from stripwood, pre-stained with an alcohol India ink wash. The roof was covered in 'tarpaper' made from blue painters tape painted grimy black.

Marge Meehan won Second Place with her N-Scale Black Forest Barn. Her model received 6 votes.

Third Place was won by Frank Benders with 5 votes for his HO Scale Mail Pouch Barn. He got the 'Mail Pouch' image from the computer, scaled it to size and printed it on cardstock. He used Plastruct roofing and scratch built the doors, hangers and track.

Other entries for this month's contest included:

Dennis Vacarro entered a Bulk Milk Tank which he had scratch built.

Susan Werner entered a barn built from a Mountaineer Precision Products laser kit.

PAUL GALLICK

Jerry Hallman entered a 2 ½ scale 7 ½" gauge train. John Polyak brought in a pair of HO Scale Athearn Genesis F7A & B locomotives painted for the PRR for display only.

Thanks to everyone who brought in models and voted. Next month's contest category is "Passenger Head End Equipment."

Bring'n'Brag Standings:

A B	Start.			
	Name	<u>Points</u>	<u>Name</u>	<u>Points</u>
	Bill DeFoe	18	Frank Benders	6
	Marge Meehan	16	Joel Everly	6
	Dennis Vaccaro	11	Bob Hickman	6
	Hans Werner	11	Susan Werner	6
	Bob DiBenedetto	10	Steve Ross	4
	Dom Candelore	7	Neal Schorr	4
	Dick Flock	7	Jerry Hallman	1
	Charlie Hallman	7		

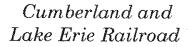


Bill DeFoe's excellent scratchbuilt Arkansas Barn, which one a much-deserved 1st place in the B'n'B voting. John Polyak photo.



Susan Werner, CEO 292 Salem Church Rd. Belle Vernon, PA 15012 swerner48@yahoo.com

The Downeast Route





"The Laurel Ridge Route"

D. E. Baker, V.P. of Operations 118 Laurlis Lane, Johnstown, PA 15904 dbakerrr@aol.com



HUNTINGDON NORTHERN RAILWAY



"THE ALLEGHENY ROUTE"

R.J. Prehoda, Operations Manager

Serving Southwestern Pennsylvania with connections to: B&O, CP&W, Erie Lackawanna, N&W, NYC, P&WV, PRR, WM



Turtle Creek Railroad

"The Hardshell Route"

Serving the Center of the Universe Ken Hanawalt (724) 941-3186 Carl Volkwein (724) 941-6954 email: KLHanawalt@verizon.net

FREEPORT AND CONEMAUGH

The Yellowjacket Line



SALTSBURG AND SLICKVILLE

Serving PA Coal Country

Robert Livrone, Owner/Operator Lower Burrell, PA



159 Donora Rd. Monongahela, PA 15603 - 3725 loren.mccullough@comcast.net

Part of the WEST COLUMBIA SYSTEM



Pennsylvania Railroad Yough Subdivision

Broad Top Western RR

Member NMRA Division 2



Dom Candelore Jr 505 Whiteman Street Ruena Vista, Pa. Cell 412-606-3882

CEO and Operations Mgr.

Modeling in O Scale , On3 HO Scale and HOn3

Connections with the B&O RR, WM RR, NYC RR, Reading RR, and EBT RR.



Meeting Thursdays at 7:00 pm

Mon Valley Railroad Chub

of West Virginia 128 Pleasant St.

Downtown Morgantown, WV

Call (304) 284-9567 for more details



ROUTE

Blacklog & Shade Gap Eastern Railroad

Vagel Keller, Gen'l. Manager vckeller@comcast.net

Follow our construction progress online at: http://www.railroad-line.com/forum/topic.asp?TOPIC_ID=22893



Richard H. Flock, CEO 337 Elm Drive Greensburg, PA 15601 724-850-8882

PENNSYLVANIA RAILROAD

MIDDLE DIVISION

"The Standard Railroad of the World!"

Neal A. Schorr NMRA #69443 Owner & Chief Engineer Wexford, PA



PENNSYLVANIA RAILROAD NORTH JERSEY BRANCH

John W. Wesner

Owner & Chief Engineer 3844 Henley Dr., Pittsburgh, PA 15235 412-731-7393 wesneri@asme.org



KNOXVILLE INNERCONECTING RAILROAD

Mel Dithrich Pres. & Gen. Mgr.



Office: 236 Alice St. Pittsburgh, PA 15210

H.O. NMRA 8C48



Robert F. Hickman

Pittsburgh, PA EMAIL: wvuho@aol.com



Under Construction


Owner &

Chief Engineer



FORKS RIDGE RAILWAY

Gary P. Nastase-President & CEO Kathleen A. Nastase-Train Wifey 207 State Street Woodbury, PA 16695 gpnastase@aol.com



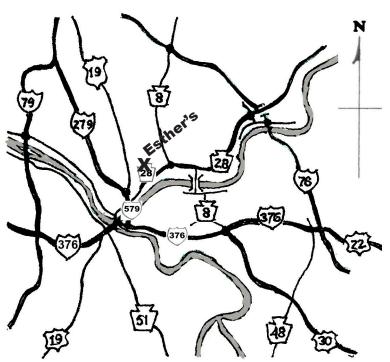


BALTIMORE & OHIO WESTERN MARYLAND Consolidated Rail System



with connections to P&LE, PRR, C&O, EL, NYC

Chief Engineer John Bennett Phone: (814) 241-5547 Johnstown, PA



MAP TO THE **JUNE 22, 2014 MEETING** AT **ESTHER'S HOBBY SHOP**

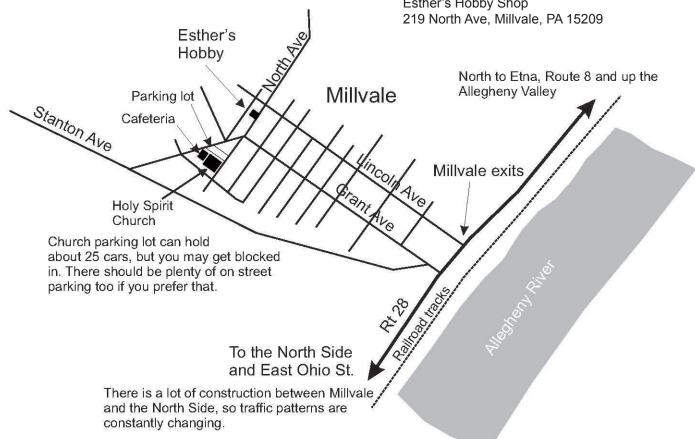
Information from Jim Sacco:

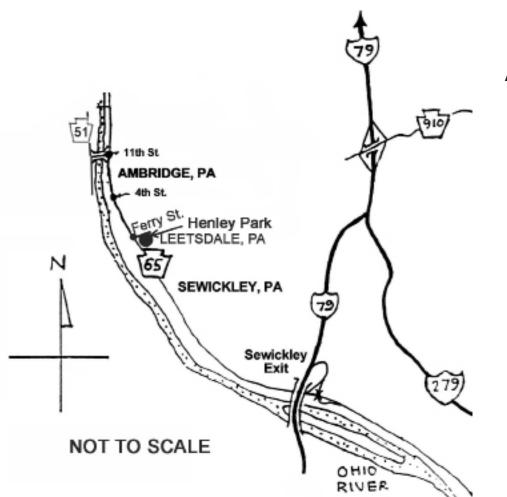
The meeting will be in the cafeteria of the Holy Spirit Church school building which is next door to the church. There is a parking lot in front that will hold about twenty five cars, but folks could get blocked in. To prevent that, some folks may want to use the on street parking around the church.

I believe the cafeteria will be available from 10:00 to 4:00

Esthers will be open at 10:00 a.m. for folks who want to stop by. Bob will also open after the meeting if anyone wants to stop in.

Holy Spirit Church 608 Farragut St, Millvale, PA 15209 Esther's Hobby Shop 219 North Ave, Millvale, PA 15209





MAP TO THE AUGUST 17, 2014 PICNIC

Division 2 Picnic

Where: Henley Park, Leetsdale, PA -- Same place as last year.

When: Sunday August 17, 2013. We'll start gathering at 12:30 and aim to have food ready around 1:00. The business meeting will follow, while everyone is napping from all the good food.

Food: The division will supply meat, bread, and sodas. *IMPORTANT: please contact Keith DeVault with the number of people in your party and the covered dish you will be bringing.* Contact information is below. Bring 1 serving for every item you will put on your plate (usually 6) times the number in your party.

Parking: Lots of parking on the street.

Seating: We will have a shelter with tables, but some space is needed for food and Bring n Brag. You might want to bring a folding chair for long-term comfort. It's up to you.

Contact Information: Keith DeVault, 304-276-2509 (cell); 304-599-5261 (home) e-mail: devaultkj@comcast.net. Call or email with the number in your party, what covered dish you will be bringing, and any questions.

The Keystone Flyer

Division Two, NMRA, MCR 266 Gateshead Drive McMurray, PA 15317

ADDRESS SERVICE REQUESTED

Non-Profit Organization U. S. Postage **PAID** Pittsburgh, PA PERMIT No. 2819



NEXT MEETING: Sunday, June 22, 2014 Holy Spirit Church Millvale, PA coordinated by Esther's Hobby Shop

Western Pennsylvania Model Railroad Museum

Est. 1938

(724) 444-6944 5507 Lakeside Drive, Gibsonia, Pa. 15044 Formerly the Pittsburgh Model Railroad Historical Society



MID-MON VALLEY MODEL RAILROAD CLUB



159 Main Street, New Eagle, PA Meetings: Fridays 7:30 pm



Visitors Welcome MEMBERSHIP OPEN

2209 Walnut Street McKeesport, PA

Open Wednesday & Friday Evenings



Model Railroad, Museum, and Library

A modeler's information resource! OPEN Every Monday: 7:30 - 10 PM

PHONE (724) 266-4787 E-Mail: ohiovalleylines@yahoo.com

All aspects of "S":

- Scale Narrow Gauge
- Hirail American Flyer Monthly meetings Two portable layouts

Membership open

Contact: Jon Knox 724-287-6829





BEAVER COUNTY MODEL RAILROAD and HISTORICAL SOCIETY

416 6th St. Monaca, PA 15061





Worknights: Tuesdays 7:30 www.bcmrr.railfan.net